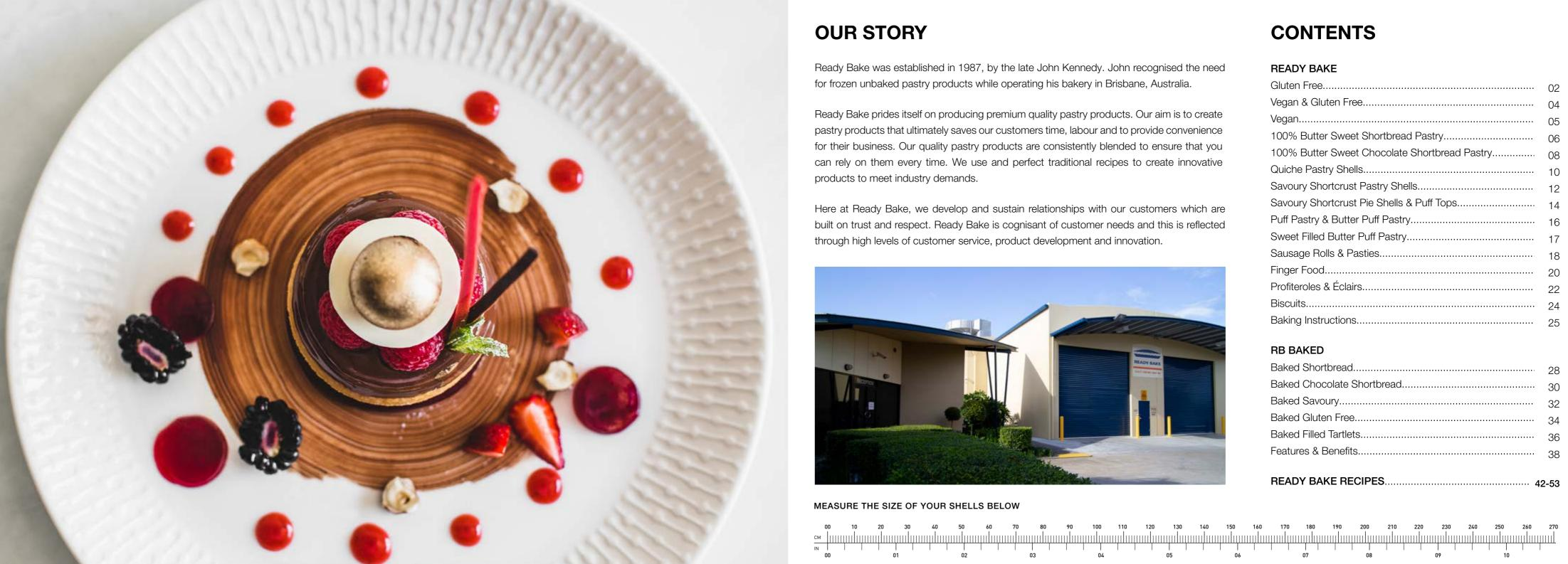
Ready Bake Product Catalogue





| Gluten Free | 02 |
|---|----|
| Vegan & Gluten Free | 04 |
| Vegan | 05 |
| 100% Butter Sweet Shortbread Pastry | 06 |
| 100% Butter Sweet Chocolate Shortbread Pastry | 08 |
| Quiche Pastry Shells | 10 |
| Savoury Shortcrust Pastry Shells | 12 |
| Savoury Shortcrust Pie Shells & Puff Tops | 14 |
| Puff Pastry & Butter Puff Pastry | 16 |
| Sweet Filled Butter Puff Pastry | 17 |
| Sausage Rolls & Pasties | 18 |
| Finger Food | 20 |
| Profiteroles & Éclairs | 22 |
| Biscuits | 24 |
| Baking Instructions | 25 |
| | |

| Baked Shortbread | 28 |
|----------------------------|----|
| Baked Chocolate Shortbread | 30 |
| Baked Savoury | 32 |
| Baked Gluten Free | 34 |
| Baked Filled Tartlets | 36 |
| Features & Benefits | 38 |
| | |

GLUTEN FREE - SWEET



Innovative, fresh and delicious; our range of 100% Gluten Free Sweet and Savoury Shells are available in a range of different shapes and sizes. Using only the highest quality and grade of gluten free flours, our Company team of Chefs have crafted and perfected a world class Gluten Free Pastry Shell range.

From canapé and finger food events to buffets, morning & afternoon tea platters, and plated entree & desserts, our Gluten Free range is so versatile, it can be used in most applications throughout the foodservice industry.

Recipe ideas for Gluten Free tart and tartlets are:

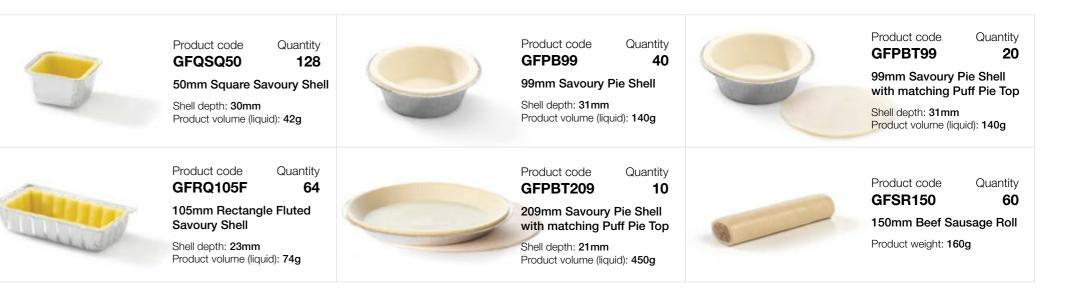
- Sundried Tomato and Cheddar Savoury Quiche recipe on page 44
- Pecan Tart recipe on page 45
- Farmhouse Cheese and Spinach Quiche
- Macadamia Nut Caramel Tarts
- Passionfruit Curd Meringue Tarts



These functional shells can either be prebaked then filled with a cold-set fill, or a raw fill can be placed in the raw shell, then baked.



GLUTEN FREE - SAVOURY





VEGAN & GLUTEN FREE





Ready Bake's Vegan & Gluten Free Pastry has been developed for the growing population seeking vegan & gluten free food options. Without compromising on taste or quality, these products provide a convenient solution for your business to cater for both vegan & gluten free customers.

Recipe ideas for the Vegan & Gluten Free range include:

- Vegetable Curry Pie recipe on page 42
- Roast Vegetable Mille-Feuille with Beetroot Relish
- Spinach, Chickpea & Sweet Potato Rolls



Product code Quantity VGFPBT99 20

99mm Savoury Pie Shell with matching Puff Pie Top

Shell depth: **31mm** Product volume (liquid): **140g**



Product code Quantity VGFGR125 30

125mm Gourmet Roll Product weight: **140g**

Product code VGFP5

Ct code Quantity

Puff Pastry Roll

Product dimensions: 4.7m. x 360mm x 2.75mm

Product weight: 5kg



Passionfruit and Blackberry Mille-Feuille

VEGAN



Ready Bake's Vegan Pastry has been created specially to suit vegan palates. Made using a mix of the finest plant-based ingredients, this light and flaky pastry can be used for a variety of vegan applications.

Recipe ideas for the Vegan range include:

- Garden Vegetable Vegan Quiche
- Vegan Vegetable Curry Pie



Product code Quantity VPBT99 20 99mm Savoury Pie Shell

with matching Puff Pie Top

Shell Depth: **31mm** Product volume (liquid): **140g**

Product code PT10

e Quantity 1

Puff Pastry Roll

Product dimensions: 7m. x 460mm x 2.75mm

Product weight: 10kg



Garnish with seeds to identify from non-vegan products.



100% BUTTER SWEET SHORTBREAD PASTRY

Ready Bake's 100% Butter Sweet Shortbread Shell range is known, admired and utilised by top chefs from not only Australia, but also globally. Developed by our Company Founder, the late Mr John Kennedy, and perfected from traditional quality ingredients over the past 35 years, our 100% Butter Sweet Shortbread Shell range will add quality and class to your desserts. Our Butter Sweet Shortbread Shells are available in a large variety of shapes and sizes. Renowned for their versatility, these shells can be used for finger food functions, buffets, dessert display cabinets, morning and afternoon tea platters and plated desserts.

| Product code Quantity SSP40 200 40mm Shell | Product code Quantity SS72S 100 SS72L 280 72mm Shell |
|---|---|
| Shell depth: 18mm Product Volume (liquid): 12g | Shell depth: 22mm Product Volume (liquid): 36g |
| Product code Quantity SSQ50 128 | Product code Quantity SSS75 96 |
| 50mm Square Shell | 75mm Shell (Straight Sided |
| Shell depth: 30mm Product Volume (liquid): 42g | Shell depth: 25mm Product Volume (liquid): 59g |
| Product code Quantity SSP62S 144 | Product code Quantity SSS85 72 |
| 62mm Shell | 85mm Shell (Straight Sided |
| Shell depth: 19mm Product Volume (liquid): 25g | Shell depth: 24mm Product Volume (liquid): 73g |
| Product code Quantity SSS62 200 | Product code Quantity SSS90 72 |
| 62mm Shell (Straight Sided) | 90mm Shell (Straight Sided |
| Shell depth: 25mm | Shell depth: 23mm |

Product Volume (liquid): 35q

Shell depth: **23mm** Product volume (liquid): **78g**





75mm Butter Sweet Shortbread Shell (Straight Sided) - SSS75 with a creamy milk chocolate mousse and fresh raspberry filling, topped with a gold dusted chocolate sphere



Product code

92mm Shell

Shell depth: 24mm

Product code

100mm Fluted Shell

Product volume (liquid): 70g

Shell depth: 18mm

Product code

102mm Shell

Product code

Shell depth: 23mm

RSS105F

Shell

Shell depth: 27mm

Product volume (liquid): 100g

105mm Rectangle Fluted

Product volume (liquid): 74g

SS102S

SS102L

SS100F

Product volume (liquid): 74g

SS92

Quantity

Quantity

Quantity

Quantity

64

44

126

81

150









Product code Quantity SSS190 12

190mm Shell (Straight Sided)

Shell depth: **35mm** Product volume (liquid): **550g**



Product code Quantity **SS243** 12

243mm Shell

Shell depth: **39mm** Product volume (liquid): **1050g**



Product code SSS260 Quantity 15

260mm Shell

Shell depth: 24mm Product volume (liquid): 790g

Product code SBSH Quantity 12

Shortbread Sheets

Product dimensions: 400mm x 450mm x 3mm

Product weight: 700g

Product code BSSS62 Quantity 128

62mm Baked Shell (Straight Sided)

Shell depth: **21mm** Product Volume (liquid): **25g**



Avoid placing hot filling into shells, cool first for an even bake.

100% BUTTER SWEET CHOCOLATE SHORTBREAD PASTRY

Our traditional 100% Butter Sweet Shortbread Pastry has been modified to create a mouth-watering Chocolate Shortbread recipe. Using our traditional Butter Shortbread recipe, we have added the highest grade and quality coco powder, chocolate concentrate paste and chocolate essence, to produce a distinguished dark chocolate colour, flavour and aroma.

Our Chocolate Butter Shortbread Shell varieties are perfect for morning and afternoon tea platters, plated desserts, buffets and a point of difference to your dessert range. Ready Bake's quality 100% Butter Chocolate Shortbread Shell range is readily used throughout Hotels, Function Centres and Caterers, Restaurants, Bakeries and Patisseries.

Recipe ideas for this unique range include:

- Raspberry Mousse Tart with Cherry Compote recipe on page 52
- Asian Inspired Panna Cotta Tart recipe on page 53
- White Chocolate Sambuca Mousse with Cafe Latte Ganache
- Poached Pear and Caramel Cheesecake
- Crème Brulee Tart



Product codeQuantitySSCH7596

75mm Shell (Straight Sided)

Shell depth: **25mm** Product volume (liquid): **66g**



Product codeQuantitySSCH857285mm Shell (Straight Sided)Shell depth: 24mmProduct volume (liquid): 73g



Bake a plain shortbread shell with the chocolate shells so you can tell when the chocolate shells are baked.



85mm Chocolate Shortbread Shells (Straight Sided) - SSCH85 with a rich dark chocolate ganache filling, topped with fresh berries, edible flowers, and a white and milk chocolate curl









and cream cheese, and spinach and basil pesto fillings

QUICHE PASTRY SHELLS

Our Quiche Pastry has been crafted using butter and quality ingredients to produce a rich, soft and crumbly pastry, ideal for fresh egg based quiches, European pies or just as a soft buttery tart base filled with a delicious wet savoury filling. Cracked pepper and mixed herbs have been added for a point of difference and to enhance the traditional authenticity of this

Our versatile Quiche Shells are widely utilised by Hospitals and Health Care Facilities. Function Centres and Caterers, Restaurants and Cafes, Bakeries and

- Caramelised Onion and Dijon Quiche recipe on
- Barramundi, Persian Feta and Basil Pesto Quiche
- Slow Cooked Beef Cheek and Pepper Berry Jus
- Spicy Chicken and Asparagus Quiche

Add egg mix when tray is in the oven, so fill does not spill over.



Quantity

200

Product code

40mm Shell

Shell depth: 18mm

QSP40

QSS90 72 90mm Shell (Straight Sided)

Product code

Shell depth: 23mm Product volume (liquid): 80g

Product code Quantity QS99

99mm Shell

Shell depth: 31mm Product volume (liquid): 140g

Product code QS102

Quantity 120

144

Quantity

102mm Shell

Shell depth: 26mm Product volume (liquid): 100g

Product code QS243

Quantity 12

243mm Fluted Shell

Shell depth: 40mm Product volume (liquid): 1050g

Product code Quantity QD285

24

285mm Quiche Disk

Product volume (liquid): 1078g (If shaped into a foil)

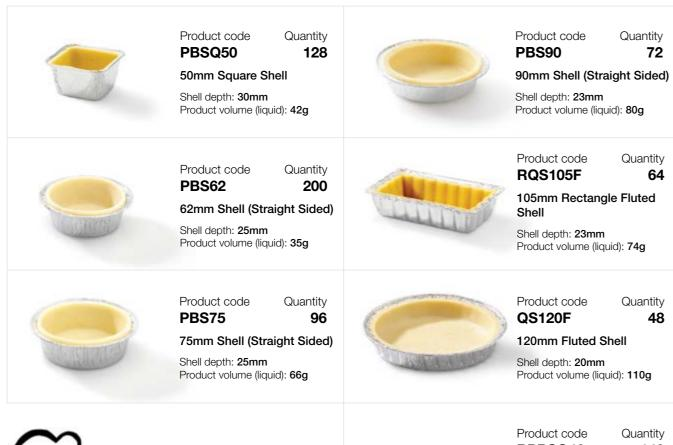
SAVOURY SHORTCRUST PASTRY SHELLS

Our premium Savoury Shortcrust recipe has been developed for simplicity of use and a second to none baked finish. Carefully selected premium fats and flours are gently mixed, rested, and then stamped into our easy-to-bake and serve foils.

Ready Bake never cuts corners when producing our first class products and this is reflected in our finished Savoury Shortcrust shells. When baked, our delicious pastry will hold firm, yet have a soft mouth feel and a delicate savoury flavour to compliment your choice of filling.

Recipe ideas include:

- Beetroot Cured Salmon and Crème Fraiche Tartlets
- Slow Cooked Massaman Duck Tartlets
- Thai Chilli Sand Crab Savoury Tartlets





Do not allow any fill to go between the foil and the pastry, to prevent the pastry sticking to the foil.



BPBSQ42 140

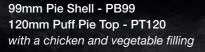
42mm Baked Square Shell

Shell depth: 18mm Product volume (liquid): 10g



Savoury Shells - QS120F with a bresaola (air-dried beef) & feta guiche filling

Our Savoury Pie Shell range is available in a number of unique shapes and sizes. Using the same quality recipe as our Shortcrust Pastry Shells, this variety is more commonly used as a finished savoury pie to be served on a plate in a Pub or Club, sold in a Bakery or Patisserie out of a pie warmer, or used and sold in Butcheries, Cafes or Takeaway outlets. Baking temperatures and cooking times will vary depending on the type of oven you bake your pies in.

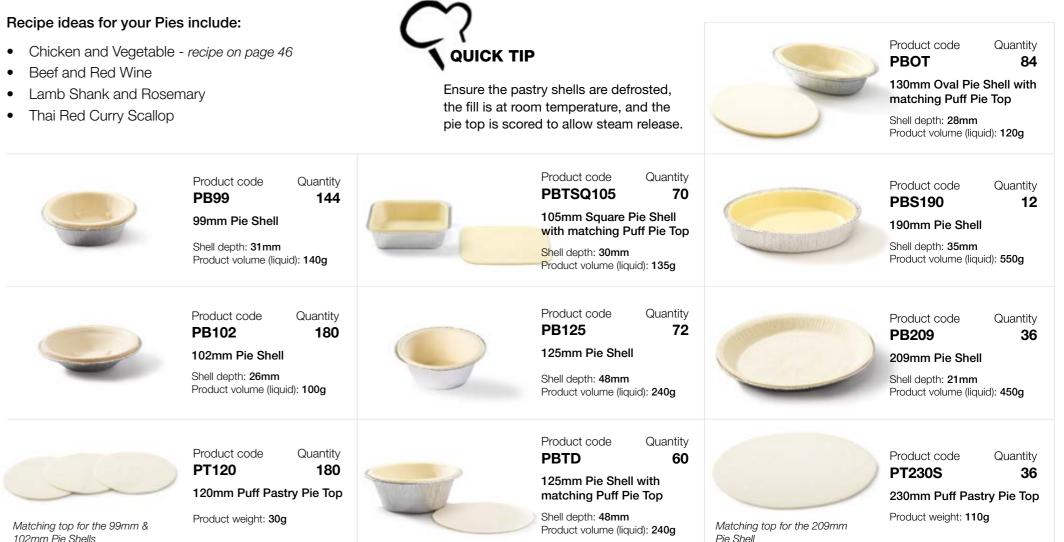


125mm Pie Shell with matching Puff Pie Top - PBTD with a chunky beef and mushroom filling

102mm Pie Shell - PB102 120mm Puff Pie Top - PT120 with a classic minced beef filling

SAVOURY SHORTCRUST PIE SHELLS & PUFF TOPS

Remember to open your steam vent fully on your oven to allow any excess steam to disperse through the vent. This will help dry bake your pastry to develop a superior tanned and caramelised finish to your pie.



102mm Pie Shells

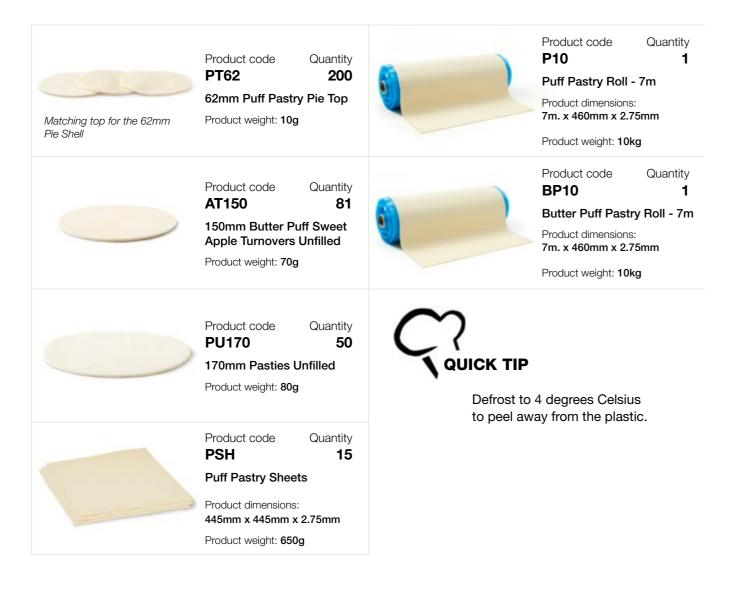
PUFF PASTRY & BUTTER PUFF PASTRY


Ready Bake is known and trusted for having one of the highest quality hand sheeted Puff and Butter Puff Pastry products in the Australian market. Made with only the highest grade of triple filtered fats, and finest blended wheat flours, we achieve a clean quality palate taste.

Our sheeting technique combined with our choice of only the finest quality ingredients create the perfectly flaked pastry - the only option when searching for a quality Puff Pastry. So versatile; our Puff Pastry can be used either hot or cold, for savoury dishes or sweet delights.

Recipe ideas for Puff and Butter Puff Pastry include:

- Wild Mushroom Vol au Vent with Port Cream Sauce recipe on page 48
- Spinach and Feta Tarte Soleil
- Traditional Vanilla Slice with White Chocolate
 Fondant
- Crystallised Ginger and Apple Turnovers
- Apple and Cinnamon Galette
- Vanilla Pear Tarte Tatin

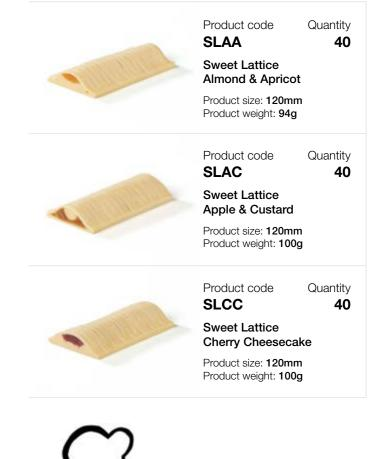




e pag

SWEET FILLED BUTTER PUFF PASTRY

Ready Bake's Sweet Lattice range has been made using our famous Butter Puff Pastry. Available in 3 different flavours the Sweet Lattice products can be served as an individual dessert or portioned up as a sweet finger food option.



QUICK TIP

Add almond flakes before baking, and finish with a fondant.

SAUSAGE ROLLS & PASTIES

Our quality Sausage Rolls & Pasties are produced using our famous and original recipe, following a careful method and technique of hand sheeting the Puff Pastry. Flavours in our range include Spinach and Feta Gourmet Rolls, Australian Beef Sausage Rolls, and Flaky Butter Puff Pastry Beef Sausage Rolls.

We also use a light and tasty Puff Pastry for our Pasties range. Flavours in our range include our Australian Beef & Vegetable Pasties, and our Vegetarian Pasties made with a uniquely seasoned lentil mash and vegetable filling.

A new addition to this range is the Puff Dog. Ready Bake is combining our hand sheeted puff pastry in a lattice design with a locally sourced Smokey Frankfurter. To compliment this, we have added a house made mustard and cheese sauce that makes this product a great addition to any businesses' product offering.

These Rolls and Pasties are commonly found in Australian Bakeries, Patisseries, Cafes and Takeaway outlets. A handy tip for functions and a cost saving option using a premium product is to take our Rolls and cut into small bite sized portions, place on a baking tray, bake until golden brown and serve as mini sausage rolls.



Brush with a fresh egg wash to

achieve a golden brown bake.



FINGER FOOD

Our Company team of Chefs have developed and crafted some creative and desirable meat and vegetable fillings for our famous Puff and Butter Puff Pastry Finger Food; suitable for 5 Star Hotels yet affordable for your price sensitive budget functions and events.

Our range includes three varieties in individual flavour packs, and two variety packs of 3 flavours, all created with our vision and goal of producing the best quality pastry and filling at an affordable price.

VARIETY FINGER FOOD PACKS



Product code Quantity VFFPME 120 Middle Eastern Variety Finger Food Pack

FLAVOURS

- 1. Lamb Kofta
- Lamb Lebanese 7 Spice
- Moroccan Spiced Lentil & Spinach

Average product weight: 28g


Product code Quantity VFFPO 120

Oriental Variety Finger Food Pack

FLAVOURS

- 1. Thai Chicken
- Beef Massaman Curry
- Beef Curry Puff

Average product weight: 24g



p. 20

INDIVIDUAL FINGER FOODS



Ready Bake's range of Finger Foods offer convenience and elegance in a variety of sensational flavours. The Puff Pastry Triangle size is ideal for functions and buffets where chefs would like to serve slightly larger than finger food pieces.



Product code Quantity CSML 100 Chef's Selection Minted

Product size: 70mm Product weight: 40g



Product code Quantity CSPC 120

Chef's Selection Pumpkin & 3 Cheese

Product size: 40mm Product weight: 26g

Product code SFTS

Quantity 120

Spinach & Feta Triangle (Small)

Product size: 125mm Product weight: 40g



PROFITEROLES & ÉCLAIRS

VARIETY PROFITEROLE PACKS





Quantity Product code VPP 120 Variety Profiterole Pack

Average product size: 40mm Average product weight: 28g

FLAVOURS

1. Patisserie Cream 2. Wild Strawberries & Cream 3. Chocolate Caramel 4. Chocolate Royale 5. Cherry Coconut 6. Chocolate Orange

Quantity Product code 120

European Profiterole Pack

Average product size: 40mm Average product weight: 28g

FLAVOURS

EUP

1. Turkish Delight 2. Irish Cream 3. Tiramisu 4. Nougat 5. Lemon Curd 6. Pistachio

Our Pastry Chefs have developed a versatile unfilled profiterole that has a neutral flavour, so can be used as either sweet or savoury. This product is a great option for a traditional Croquembouche.



INDIVIDUAL PROFITEROLES & ÉCLAIRS

Simple, classy and mouth-watering, our Profiteroles are made using our secret Choux Pastry recipe, hand filled with flavoured patisserie cream, topped with a high quality couverture chocolate ganache, then hand finished with chocolate piping and toppings.

Our Éclair range is also hand filled Choux Pastry with a vanilla patisserie cream and couverture chocolate ganache topping.



Filled profiteroles and eclairs are best served at 2 degrees Celsius.

Product code PPC

Patisserie Cream Profiterole

Quantity

75

Product size: 40mm Product weight: 24g



Quantity Product code PRU 60

Unfilled Small Profiterole Product size: 40mm

Product weight: 6g



Product code Quantity PE

115

72

Petite Éclair

Product size: 50mm Product weight: 15g

Product code

Mini Éclair



Product code PCR

Quantity 75

Chocolate Royale Profiterole

Product size: 40mm Product weight: 28g

Quantity Product code ULE 40 Unfilled Large Éclair

Product size: 160mm Product weight: 21g



Quantity ME

Product size: 75mm Product weight: 19g



Product code PCTC

Quantity 75

Bavarian Custard Profiterole

Product size: 40mm Product weight: 34g



BISCUITS

Our range of Biscuits include traditional Anzac, Chocolate Chip, and Butter Shortbread. These delicious Biscuits are suitable for Cafes, Health Care Facilities, Function Centres, Pubs and Clubs.



Product code Quantity AB approx. 122* Anzac Biscuit Product weight: 25g



Product code Quantity approx. 96* ССВ Chocolate Chip Biscuit Product weight: 30g



Product code Quantity LSB approx. 138* Long Butter Shortbread Biscuit Product weight: 21g

* Quantity based on weight



Sandwich Butter Shortbread Biscuits together with jam or fruit filling and dip each end in chocolate and coconut.



Proc

Glute Glute Swe Swee Swee Butte Butte Butte Savo Savo Savo Saus Pasti Puff Puff Swee Finge Trian Profit Biscu

Shell Sizing:

BAKING INSTRUCTIONS


| oduct | Thawing (Minutes) | Baking Temperature (°C) | Baking Time (Minutes) | Method |
|---------------------------------|----------------------|---------------------------------|--------------------------|------------------------------------|
| uten Free Shells (Small) | 20 | Unfilled 160 | 14 - 16 | Upright on a flat baking tray |
| uten Free Shells (Medium) | 30 | Unfilled 160 | 15 - 17 | Upright on a flat baking tray |
| veet Shortbread Shells (Small) | 30 | Unfilled 160 | 8 - 14 | Upright on a flat baking tray |
| veet Shortbread Shells (Medium) | 30 | Unfilled 160 | 14 - 16 | Upright on a flat baking tray |
| veet Shortbread Shells (Large) | 30 | Unfilled 160 | 16 - 20 | Upright on a flat baking tray |
| itter Quiche Shells (Small) | 30 | Unfilled 150 / Filled 160 | 12 - 15 | Upright on a flat baking tray |
| itter Quiche Shells (Medium) | 30 | Unfilled 150 -170 / Filled 170 | 13 - 20 | Upright on a flat baking tray |
| itter Quiche Shells (Large) | 60 | Filled 170 | 40 - 45 | Upright on a flat baking tray |
| voury Pie Shells (Small) | 20 | Unfilled 160 / Filled 170 - 180 | 10 - 16 | Upright on a flat baking tray |
| voury Pie Shells (Medium) | 30 | Filled 200 - 210 | 14 - 20 | Upright on a flat baking tray |
| voury Pie Shells (Large) | 30 | Filled 210 - 215 | 20 - 25 | Upright on a flat baking tray |
| usage Rolls (Large) | 60 | 200 - 210 | 18 - 20 | Ensure filling is thoroughly baked |
| sties | 60 | 200 - 210 | 15 - 17 | Ensure filling is thoroughly baked |
| ff Dog | 30 | 200 - 210 | 13 - 15 | Upright on a flat baking tray |
| ff & Butter Puff Pastry | 30 | 200 - 215 | | As per application |
| veet Filled Butter Puff Pastry | 20 | 200 | 15 - 17 | Thaw product on tray before baking |
| nger Food | 30 | 190 - 200 | 12 - 15 | Thaw product on tray before baking |
| angle (Small) | 30 | 190 - 200 | 10 - 12 | On a flat baking tray |
| ofiteroles & Éclairs | 20 | - | - | Thaw & serve |
| scuits | 30 | 160 | 15 | Silicone paper on a baking tray |

*Please note the above oven temperatures and baking times are a guide only.

• Small = 40mm to 62mm

• Medium = 72mm to 130mm

• Large = 190mm to 260mm



RB BAKED

THE ART OF FINE BAKED PASTRY

precision crafted in Australia

BAKED 100% BUTTER SWEET SHORTBREAD PASTRY SHELLS

Ready Bake's Butter Sweet Shortbread Pastry is known, trusted, admired and utilised by top chefs throughout Australia and globally. Our 100% Butter Sweet Shortbread Pastry is a mix of premium quality ingredients including rich creamy butter, creating a pastry that is light and sweet, with traditional flavour and texture.

After baking, we coat the inside of the sweet shells with a specially designed white chocolate coating. This will enhance the pastry resilience to moisture, while providing an increased natural flavour, ensuring the shells stay crisp for longer.

Using our traditional recipes, the Company's team of Chefs have precision crafted the RB Baked Butter Sweet Shortbread Shell range. These shells are available in a variety of shapes & sizes and come packed in user friendly trays that allow for filling and garnishing directly into the packaging itself.

Being a versatile product, our Baked Butter Sweet Shortbread Shells can be used for finger food functions, buffets, dessert display cabinets, morning and afternoon tea platters, and plated desserts.



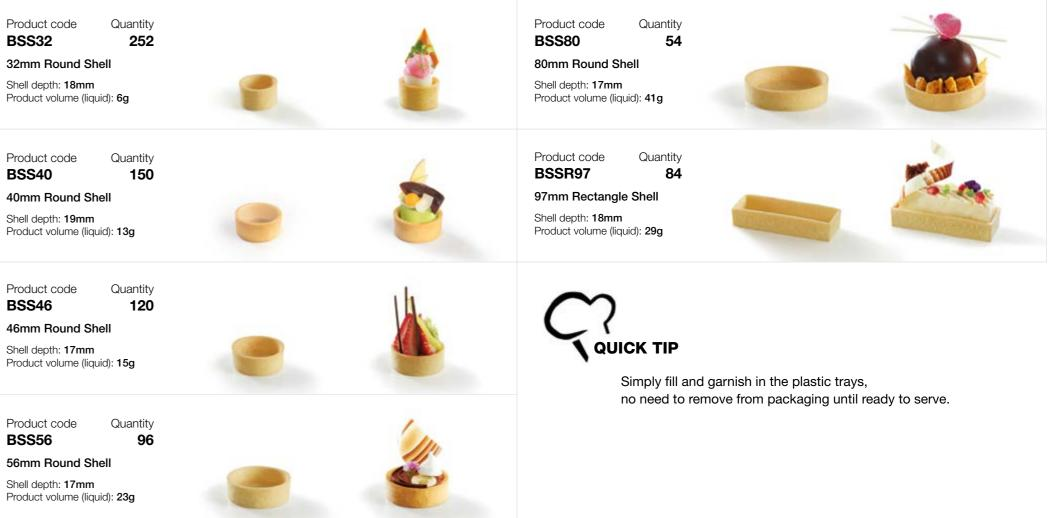
BSS32

BSS40

BSS46

BSS56

Butter Shortbread Pastry



BAKED 100% BUTTER SWEET CHOCOLATE SHORTBREAD PASTRY SHELLS

The RB Baked Shells range also includes our 100% Butter Sweet Chocolate Shortbread Pastry. Using our traditional Butter Shortbread recipe, we have added the highest grade and guality cocoa powder, chocolate concentrate paste, and dark chocolate essence, to produce a distinguished dark chocolate colour, flavour and aroma.

After baking, we coat the inside of the shell with dark chocolate to enhance the flavour, overall quality and integrity of our customers finished product.

Our Baked Chocolate Butter Shortbread Shell varieties are perfect for morning and afternoon tea platters, plated desserts, buffets and as a point of difference to your dessert range. These delectable shells can be used throughout Five-Star Hotels, Function Centres and Caterers, Restaurants, Bakeries and Patisseries.





BCH80

Chocolate Shortbread Pastry



BAKED SAVOURY PASTRY SHELLS

Our Baked Savoury Pastry has been precision crafted using butter and quality ingredients to produce a rich, soft and crumbly pastry, ideal for egg based quiches, European pies or just as a soft buttery tart base filled with a delicious cold savoury filling.

The inside of our Baked Savoury Pastry Shells are coated with a savoury glaze which protects the pastry from the moisture of the filling, preserving the structure of the shell and providing the ideal taste, texture and presentation of our customers finished product.

These versatile shells can be widely utilised by Five-Star Hotels, Function Centres and Caterers, Restaurants and Cafes, Bakeries and Patisseries.



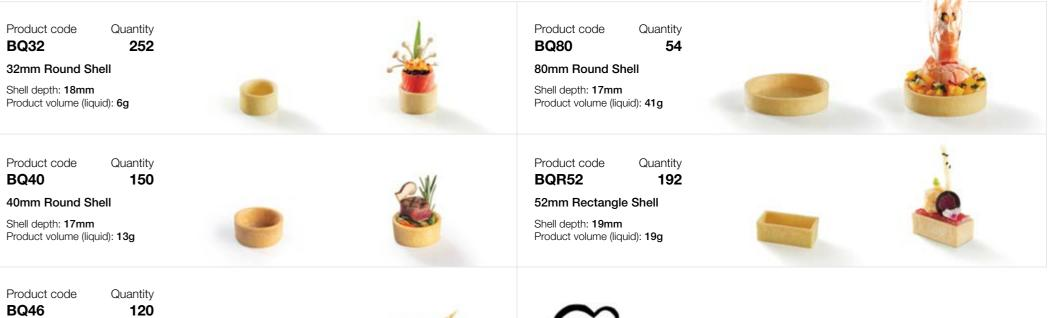
BQ32

BQ40

BQ46

Product code **BQ56**

Savoury Pastry



QUICK TIP

46mm Round Shell

Shell depth: 17mm Product volume (liquid): 15g





Add raw egg mix and place back in oven, at a lower temperature for a longer than normal time, to bake out filling.

BAKED 100% GLUTEN FREE SAVOURY & SWEET PASTRY SHELLS

Innovative, fresh and delicious; our exclusive RB Baked range of 100% Gluten Free Pastry Shells are available in Butter Shortbread, Chocolate Shortbread, and Savoury flavours. Using only the highest quality and grade of gluten free flours, incorporating an innovative blend of tapioca, rice and potato flours, our Company team of Chefs have crafted and perfected a world class gluten free pastry.

The RB Baked 100% Gluten Free Sweet & Savoury Pastry Shells are baked, coated, and then packaged in user friendly heat sealed trays, maximising freshness and overall quality of the product.

From canape and finger food events, to buffets, morning and afternoon tea platters, and plated entrée and desserts, our Baked Gluten Free range is so versatile it can be used in most applications throughout the foodservice industry.





Unten Free Pastry

GLUTEN FREE SWEET SHORTBREAD

GLUTEN FREE CHOCOLATE SHORTBREAD

from gluten product when preparing both at the same time.

BAKED FILLED TARTLETS

Ready Bake has developed a brand new high quality convenience product using our Savoury & Sweet RB Baked Shells.

The Savoury Filled Tartlets are available in 3 flavours in the 40mm size. They come filled and baked, so you can simply heat and serve.

The Sweet Filled Tartlets are available in 3 flavours in the 40mm & 56mm size. They come filled and baked, so you can simply thaw and serve.



40MM SAVOURY FILLED TARTLETS



Product code Quantity 150 BQFPF40 40mm Pumpkin & Feta Savoury Tartlet Product weight: 19g Product code Quantity 150 BQFTO40 40mm Sundried Tomato. **Olive & Caramelised Onion** Savoury Tartlet Product weight: 19g Product code Quantity BQFSE40 150 40mm Spicy Eggplant Savoury Tartlet Product weight: 19g

40MM SWEET FILLED TARTLETS

Sweet Filled Tartlets



56MM SWEET FILLED TARTLETS



FEATURES & BENEFITS

Ready Bake is committed to providing our customers with the highest quality pastry shells precision crafted right here in Australia. The RB Baked Shells range has been designed to supply our customers with a unique high end boutique pastry, giving them the base to create their own masterpiece.

RB Baked Shells Range

- Pastry shells are pre-baked generating cost efficiencies.
- Pastry shells are coated with a white chocolate coating for the sweet shortbread, a dark chocolate coating for the chocolate shortbread and a savoury glaze for the savoury range. This enhances the overall quality of our customers finished product.
- The sweet shortbread and chocolate shortbread shells are made with 100% butter.
- Available in a range of diverse shapes and sizes to meet any application.
- Innovative packaging where the pastry shells are packed into user-friendly, heat sealed trays so you can simply fill and serve.
- 100% Australian made.
- Ability to be stored at ambient or frozen temperatures.
- Versatile for any foodservice and bakery application.

Why Choose Us?

- All Ready Bake's products are Australian made and produced in Brisbane, QLD.
- We provide professional customer service and technical product support.
- Our diverse product mix meets demands across the foodservice market.
- We utilise quality Australian raw materials in our products.
- We actively engage in environmentally friendly initiatives throughout our manufacturing facility.
- BSI Certified and Export accredited.
- Halal Certification Authority of Australia.
- Strict Quality Assurance to ensure the best products possible.
- We provide customers with consistency and continuity of supply.
- Well trained national sales team, who combined have been working in the food service industry for over 125 years.
- Innovative new products.
- Producing pastry products for the foodservice marketplace for the past 35 years.



READY BAKE RECIPES

| & Gluten Free Vegetable Curry Pie | 42 |
|--------------------------------------|------|
| ry Quiche | 44 |
| Free Pecan Tart | .45 |
| en and Vegetable Pie | .46 |
| made Pie and a Half | .47 |
| Iushroom Vol au Vent with Port Cream | . 48 |
| nelised Onion and Dijon Quiche | .49 |
| Cherry Frangipane Tart | .50 |
| Bavarois with Mango Glaze | 51 |
| erry Mousse Tart with Cherry Compote | 52 |
| Inspired Panna Cotta Tart | 53 |



VEGAN & GLUTEN FREE VEGETABLE CURRY PIE

Ingredients

- 16 Ready Bake 99mm Vegan & Gluten Free Pie Shells with Puff Pastry Tops (VGFPBT99)
- 1kg butternut pumpkin peeled & 1cm diced
- 3 carrots peeled & diced
- 1 whole cauliflower cut into small florets
- 2 leeks washed & diced
- 2 x 240g tins chickpeas drained
- 1L coconut milk unsweetened
- 2 tsp minced garlic
- 1/2 tsp dried chilli flakes
- 2 tsp ground turmeric
- 1 tsp ground cumin
- 1 tsp ground cardamom
- 1/2 tsp ground cinnamon
- ¹/₂ tsp ground nutmeg
- 2 tbsp brown sugar
- 4 tbsp gluten free cornflour (mix cornflour with ½ cup cold water to form a cornflour slurry)
- Salt & pepper (for seasoning)
- 1 tbsp olive oil
- Sesame seeds or poppy seeds to garnish pie tops



Method

- 1. Preheat fan-forced oven to 200°C.
- Place diced pumpkin, diced carrot and cauliflower florets onto a baking tray and drizzle with a little olive oil. Place in 200°C oven and cook for 20-25 minutes until vegetables are caramelised and just cooked (do not overcook the vegetables).
- In a large saucepan place ½ tsp olive oil and washed & diced leeks and minced garlic. Cook until the leek is soft.
- 4. Add all dried & ground spices (dried chilli, ground turmeric, ground cumin, ground cardamom, ground cinnamon, ground nutmeg) and brown sugar to the leek and cook for a further 2 minutes.
- 5. Add coconut milk to the leek and spices and bring to the boil.
- 6. Once coconut milk has begun boiling, turn down heat and add cornflour slurry to thicken mix. Bring mix back to the boil and cook until mix thickens and coats the back of the spoon.
- 7. Add all cooked vegetables (pumpkin, carrot and cauliflower) and drained chickpeas to thickened mix. Season to taste with salt & pepper. Set aside to cool to room temperature.
- 8. Place pie shells and puff pastry tops onto a baking tray to thaw.
- 9. Once pie shells have thawed, fill each shell with room temperature curry vegetable pie mix.
- 10. Submerge puff pastry tops in a bowl of water briefly to wash off any excess rice flour and to ensure a proper seal between the pie bottom and pie top.
- 11. Place puff pastry top onto pie bottom and cut two small air holes into pie top using a pair of scissors and glaze pie top with almond milk if desired.
- 12. Garnish pie tops with either sesame seeds or poppy seeds (optional).
- 13. Place pies into a pre-heated 200°C oven and bake for approximately 20 minutes.

GLUTEN FREE SUNDRIED TOMATO AND CHEDDAR SAVOURY QUICHE

Ingredients

- 24 Ready Bake 105mm Gluten Free Savoury Rectangle Fluted Shells (GFRQ105F)
- 600ml pouring cream (please note thickened cream contains gluten)
- 400ml fresh eggs (approximately 8 large eggs)
- 350g sundried tomatoes
- 350g grated cheddar cheese
- ½ tsp salt
- 1/4 tsp pepper

Method

- 1. Preheat your oven to 170°C.
- 2. Crack your eggs and place into a plastic or metal jug (approximately 8 large eggs) making up 400ml in volume. Add the pouring cream, salt and pepper and blend until ingredients are combined.
- 3. Drain any excess oil off the sundried tomatoes and place on paper towel to remove all the oil. Roughly chop the sundried tomatoes into smaller pieces.
- 4. Mix the grated cheddar cheese with chopped sundried tomatoes and add evenly into the Gluten Free Savoury Rectangle Shells.
- 5. Pour the egg and cream mix evenly into the shells over the sundried tomato and cheese, then bake for approximately 12-15 minutes.



GLUTEN FREE PECAN TART

Ingredients

• 60 RB Baked 56mm Gluten Free Sweet Shortbread Shells (BGFS56)

- 90g butter
- 360g brown sugar
- 400ml eggs (approximately 8 large eggs)
- 3 tsp vanilla essence
- 480g golden syrup
- 600g whole pecan nuts

1. Preheat your oven to 170°C.

2. Melt your butter. In a bowl, add your melted butter and brown sugar and mix.

- 3. Add in eggs and vanilla essence and mix to combine.
- 4. Finally add in golden syrup and mix to combine.
- 5. Evenly add the pecan nuts into all the Gluten Free Sweet Shortbread Shells.
- 6. Evenly pour the caramel mix into the shells over the pecan nuts.
- 7. Bake for 15-20 minutes.
- 8. Cool down in the refrigerator/ cold room then serve.



CHICKEN AND VEGETABLE PIE

Ingredients

- 12 Ready Bake 130mm Oval Pie Shells and Puff Pastry Tops (PBOT)
- $\frac{1}{2}$ cup plain flour
- 1/2 tsp cayenne pepper *if you like it hotter or not add or subtract*
- ½ tsp salt
- 3 large chicken breasts skin off
- 2 tbsp butter
- 4 tbsp olive oil
- 1 tsp white wine
- 1 leek (white part only) finely diced
- 2 carrots diced

 2 tbsp chopped parsley or chives

200ml cream

150g peas

• 200ml chicken stock

 1 egg yolk • 50ml milk

Method

- 1. Combine flour, cayenne pepper and salt in bowl. Dice chicken into 2-3cm pieces. Add chicken to flour mix and toss. Shake off any excess flour.
- 2. Heat 1 tbsp of butter and 2 tbsp of the olive oil in large frying pan over high heat. Add chicken and stir fry for approximately 3-4 minutes. Remove chicken from pan and set aside. You might need to cook off in 2 batches.
- 3. Return pan to medium heat and add the rest of butter and oil. Add leeks, carrots and peas, and cook until softened, then add 1 tsp of white wine to deglaze the pan. Add stock and cream, simmer gently for 5 minutes, then return chicken to the pan and cook for further 3-4 minutes until mix starts to thicken.
- 4. Remove from heat, season to taste and stir in chopped parsley or chives. Let cool to room temp. Mix will go quite thick, but this is okay.
- 5. Preheat Oven to 200°C.
- 6. Once filling is at room temperature, spoon filling into thawed pie bases.
- 7. Submerge puff tops into water to wash away any rice flour (this ensures the pie top seals to the pie bottom).
- 8. Place puff tops on pie shells and brush with beaten egg and milk. Then using a pair of scissors, create a steam hole on top of each pie.
- 9. Bake at 200°C for 15-20 minutes or until golden & puffed



HOUSE MADE PIE AND A HALF

- 20 Ready Bake 125mm Savoury Pie Shells and Puff Pastry Tops (PBTD) • 100ml cooking oil
- 2 brown onions diced
- 4 garlic cloves chopped
- 3kg rump steak diced
- 280g tomato paste
- 5L tap water
- 1L tap water 700g Maggi Classic Rich Gravy Mix • 300g cornflour
- 150ml milk

- 1. Add the cooking oil into a cooking pot and heat until almost smoking.
- 2. Add the onion and garlic and fry off until brown.
- 3. Add the beef and allow to cook for 20 minutes, add tomato paste, then add the 51 of water.
- 4. Simmer the mix until tender.
- 5. Mix the 1L of tap water with the Maggi Classic Rich Gravy Mix and cornflour.
- 6. Turn off the heat and whisk gravy slurry into the pie mix.
- 7. Let mixture sit until cool, then place in cold room/ refrigerator.
- 8. Defrost pie shells.
- 9. Take pie mixture out of the fridge and bring to room temperature before filling the pie shells.
- 10. Submerge puff tops into water to wash away any rice flour (this ensures the pie top seals to the pie bottom).
- 11. Place puff tops on pie shells and brush with beaten egg and milk. Then using a pair of scissors, create a steam hole on top of each pie.
- 12. Bake at 210°C for 20 minutes.



WILD MUSHROOM VOL AU VENT WITH PORT CREAM SAUCE

Ingredients

- 1 carton of Puff Pastry Sheets (PSH) or 1 Puff Pastry Roll (P10 or BP10)
- 2 eggs
- 2 tbsp milk
- 600ml cream
- 1 clove garlic
- 2 red onions

• 250ml tawny port Salt & pepper

• 100g shitake mushrooms

100g swiss brown mushrooms

200g field mushrooms

Chives

Vol au Vent Method

- 1. Defrost a Ready Bake Puff Pastry Sheet or cut a portion of pastry off a Ready Bake Puff Pastry Roll.
- 2. Take a tear drop shape pastry cutter and cut the puff pastry, then place it on a greased or silicon lined baking tray.
- 3. Take the same size pastry cutter and cut an identical size, then take a slightly smaller cutter and cut a hole in the middle of the pastry.
- 4. Make a small egg wash and brush the mixture over the base cut pastry. Place the other cut pastry with the hole in the middle, on top of the base to make a base and top then brush with the egg wash.
- 5. Bake in a 200°C oven for around 10-12 minutes.

Sauce Method

- 1. Clean and wash the mushrooms, shake the water off then slice into strips.
- 2. Finely dice the onion and garlic.
- 3. Heat a heavy bottom cooking pot and add the olive oil. Heat until hot, not too hot so the oil is smoking, then add the diced onion and garlic. Fry off, just before browning then add the mushrooms and cook out the mushrooms for around 5 minutes.
- 4. Add the tawny port and reduce the port by two thirds, then add the cream and further reduce by half or until the sauce becomes thick. This stage may take around 15 minutes.
- 5. Turn the heat off and add the sea salt, cracked pepper and chopped chives.
- 6. Spoon the wild mushroom mix into the vol au vent shells and serve.



p. 48

CARAMELISED ONION AND DIJON QUICHE

Ingredients

10 Ready Bake 75mm Butter Quiche Shells (QSS75)

Egg Filling

- 2 eggs
- 150ml milk
- 50ml cream
- ¹/₂ tsp Dijon mustard
- Salt & pepper to taste
- 150g feta cheese diced
- 30g mature cheddar cheese grated
- 80g bacon
- 80g onions
- 1 tsp brown sugar
- 40ml red wine vinegar

Method

- 1. Preheat your oven to 180°C.
- 2. Add all the egg fillings together and whisk until smooth.
- 3. Sauté onions over low heat with 1 tsp of brown sugar and 40ml red wine vinegar until soft and caramelised.
- 4. Sauté bacon until all the moisture has evaporated.
- 5. Fill Quiche Shells starting with diced feta and grated cheddar cheese. Mix the onion and bacon together and add on top.
- 6. Poor egg custard over filling and up to the top edge of the pastry.
- 7. Bake at 180°C until pastry and custard are baked.
- 8. Serve with your favourite salad.




DARK CHERRY FRANGIPANE TART

Ingredients

- 1 Ready Bake 190mm Butter Shortbread Shell (SSS190)
- 85g almond meal
- 85g icing sugar sifted
- 85g butter cubed, soft
- 85ml eggs beaten
- 350g tin dark pitted cherries well drained
- Almond flakes enough to top the tart

Method

- 1. Place Butter Shortbread Shell on a baking tray and thaw. Preheat your oven to 160°C.
- 2. Mix almond meal, icing sugar, butter and eggs until they come together. Careful not to cream the mixture.
- 3. Pour mix into Butter Shortbread Shell, leaving approximately 1/2 cm from the top of the shell, and spread evenly.
- 4. Top with cherries.
- 5. Top with almond flakes.
- 6. Bake at 160°C for approximately 40-45 minutes.



- 4 leaves gelatine or 7g powder gelatine 250ml fresh cream

Method

- 5. Place mixture in a pot on the stove and thicken on a gentle heat, being careful not to split the egg custard. Your mixture is ready when it coats a stirring spoon.

MANGO BAVAROIS WITH MANGO GLAZE

Ingredients

- 20 Ready Bake 75mm Butter Shortbread Shells (SSS75) 6 eggs volks • 1/4 tsp vanilla beans
- 125g sugar
- 250ml milk
- Zest from 2 lemons
- 200ml mango puree

Mango Glaze

• 200ml mango puree • 1/2 tbsp powder gelatine

- 1. Place the Butter Shortbread Shells on a baking tray and thaw. Preheat your oven to 160°C.
- 2. Once thawed. bake Butter Shortbread Shells unfilled for 12-14 minutes.
- 3. Cream the egg yolks, vanilla beans and sugar.
- 4. Bring the milk, lemon zest and mango puree to the boil, then slowly whisk the hot milk into the sugar/ yolk mix.
- 6. Soak your gelatine in a small amount of water. Once dissolved, add into the warm custard and mix well. Cool custard mix by putting bowl on ice.
- 7. Whip the cream to a stiff peak then fold into the cooled custard mix.
- 8. Place the mango bavarois mix into Butter Shortbread Shells and set in refrigerator/ cold room.

Mango Glaze

- 1. Add the gelatine into a small amount of water. Heat in a microwave for 15 seconds or until the gelatine dissolves. Mix the gelatine with the mango puree and pour a thin layer over the top of the mango bavarois.
- 2. Set again in refrigerator/ cold room, then garnish with diced mango and meringue and serve immediately.



RASPBERRY MOUSSE TART WITH CHERRY COMPOTE

Ingredients

• 60 RB Baked 46mm Chocolate Shortbread Shells (BCH46)

Raspberry Mousse

• 1000g raspberry puree

- 320g sugar
- 30g gelatine
- 160g egg whites
- 1000g cream

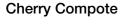
Method

To make the mousse:

- 1. Boil sugar and water to 118°C, pour syrup down the side of mixing bowl into egg whites, whipping at high speed. Set aside.
- 2. Dissolve gelatine in warm water then add to the raspberry puree and mix.
- 3. Whip cream until it forms soft peaks, then fold through raspberry mixture.
- 4. Fold Italian meringue through raspberry mixture, then cool in fridge.
- 5. Pipe raspberry mousse into Chocolate Shortbread Shells. Set aside in fridge.

To make the compote:

- 1. Separate cherries from juice, keeping the juice.
- 2. Add cherry juice, sugar, vanilla, orange skin, orange juice and cinnamon to a saucepan and heat through until sugar is dissolved.
- 3. Remove orange skin and add cornflour to thicken compote. Add cherries to the sauce.
- 4. Cool compote to room temperate.
- 5. Pour compote into serving dish.
- 6. Garnish raspberry mousse tarts with chocolate decoration.
- 7. Serve immediately or store in an airtight container in the refrigerator/ cold room for later use.



- 750g cherries in syrup
- 100g sugar
- 5g vanilla
- 2 slices orange skin
- 1 juice of an orange
- 3g cinnamon powder
- 20g cornflour

ASIAN INSPIRED PANNA COTTA TART

Ingredients

- 12 Ready Bake 85mm Chocolate Shortbread Shells (SSCH85) 2 cinnamon sticks

- 300ml full cream milk

Method

- 4. Bash the lemon grass to release flavour and cut galangal into pieces. Place in pot with milk, sugar and cream.

- 8. Strain liquid and discard spices.
- 9. Add gelatine to liquid to melt.
- 10. Pour into Chocolate Shortbread Shells and place in refrigerator/ cold room to set.

- 4 star anise
- 1 lemon grass stick
- 10g galangal root
- 300ml thickened cream
- 70g caster sugar
- 7.5g gelatine
- 20ml water
- 100g chocolate to coat pastry shells

- 1. Place the Chocolate Shortbread Shells on a baking tray and thaw. Preheat your oven to 160°C.
- 2. Once thawed, bake Chocolate Shortbread Shells unfilled for 12-14 minutes.
- 3. Allow to cool, then coat with chocolate to seal.
- 5. Heat milk, sugar, and cream with all spices until just about boiling.
- 6. Leave the liquid to infuse all the flavours for 1 hour.
- 7. Add gelatine to water and allow to bloom.

11. Add your favourite garnish to the top and serve, or store in an airtight container in the refrigerator/ cold room for later use.





COMPANY PROFILE

Ready Bake is a 100% Australian owned and operated manufacturer of premium frozen baked & unbaked pastry products.



Ready Bake has continued to develop and extend its product range and is now recognised throughout Australia as a leader in premium quality pastry products. Our diverse product range includes Gluten Free Sweet & Savoury Pastry, Vegan & Gluten Free Pastry, Butter and Chocolate Shortbread, Quiche, Savoury Pie Shells, Puff & Butter Puff Pastry, Sausage Rolls & Pasties, Finger Food, Choux Pastry, Biscuits, and our innovative range of RB Baked Shells.

Our products deliver quality, time saving pastry solutions to a variety of food service providers including Bakeries, Patisseries, Caterers, Function Centres, Restaurants, Cafes, Hotels, Clubs, Pubs, Health Care and Schools in Australian and overseas markets.

Ready Bake is accredited by BSI for Food Safety System Certification 22000 (FSSC 22000).



Ready Bake Pty Ltd ABN 50 010 338 360

110 Northlink Place, Virginia, QLD, 4014, Australia PO Box 440, Virginia BC, QLD, 4014, Australia

Head Office Email: sales@readybake.com.au Telephone: 1800 651 044 or 07 3265 9777 Facsimile: 07 3265 9700